

## Modular N+1 Soft-Fail Phase Combined System

# The New Standard in High Power Redundant Microwave Amplifier Systems Has Arrived



4kW C Band Solid State High Power Amplifier System configured with (8) Modules

Paradise Datacom LLC 328 Innovation Blvd. State College, PA 16803 USA Tel: 1 (814) 238-3450 Fax: 1 (814) 238-3829

www.paradisedata.com

#### **FEATURES**

- Output Power levels of:
   8.0 kW in C-Band
   6.6 kW in X-Band
   2.5 kW in Ku-Band
- No Active Switching-All Passive Power Combining
- System is 100% field maintainable
- Output Power sized for n+1 Redundancy
- All active modules are hot swappable via the front or rear panels
- System can be configured with any combinations of 4 to 16 modules.
- Hot Swappable Redundant Power Supply Modules
- Hot Swappable SSPA Modules
- Removable Fan Trays
- Removable M&C Card Assembly
- System monitor and control emulates single SSPA Chassis operation
- Ethernet Port with UDP,SNMP, and internal web browser capability
- Legacy RS485 M&C
- Accurate Output Power Measurement
- Reflected Power Monitor
- RF Output Sample Port (-50 dB)
- RF Gain Adjustment (50 dB - 70 dB)
- System is field scalable: i.e., can start out with (4) modules in system and upgrade to (8) or (16) modules.

Paradise Datacom Ltd. 1 Wheaton Road, Witham Essex CM8 3UJ England Tel: +44(0) 1376 515636 Fax: +44(0) 1376 533764



# Modular N+1 Soft-Fail Phase Combined System

#### **System Configurations and Soft-Fail Output Power**



### (8) Module System with 600W C Band Chassis Single cabinet system [31RU]

Number of Modules in System	System Output Power, Psat dBm (Watts)	System Output Power, P1dB dBm (Watts)
8	66.0 dBm (4.0 kW)	65.4 dBm (3.5 kW)
7	64.7 dBm (3.0 kW)	64.1 dBm (2.6 kW)
6	63.5 dBm (2.2kW)	63.0 dBm (2.0 kW)
5	61.8 dBm (1.5kW)	61.2 dBm (1.3 kW)
4	60.0 dBm (1.0 kW)	59.3 dBm (850 W)
3	57.2 dBm (525 W)	56.6 dBm (460 W)

#### (8) Module, 4kW C-Band System comprised of (8) 600W C Band modules



### (16) Module System with 300W C Band Chassis Dual cabinet system [62RU]

Number of Modules in System	System Output Power, Psat dBm (Watts)	System Output Power, P1dB dBm (Watts)
16	66.0 dBm (4.0 kW)	65.4 dBm (3.5 kW)
15	65.4 dBm (3.5 kW)	64.8 dBm (3.0 kW)
14	64.7 dBm (3.0 kW)	64.1 dBm (2.6 kW)
13	64.1 dBm (2.6 kW)	63.5 dBm (2.2 kW)
12	63.5 dBm (2.2 kW)	63.0 dBm (2.0 kW)
11	62.7 dBm (1.9 W)	62.1 dBm (1.6 W)

(16) Module, 4kW C-Band System comprised of (16) 300W C-Band modules

PAGE 2 OF 12 205848 REV B ECO 15992



## Modular N+1 Soft-Fail Phase Combined System



#### **System Operation**

The PowerMAX system maintains complete parallel redundancy down to the embedded control level. Therefore the loss of an entire HPA chassis will not interrupt remote communications with the system. Remote communications can be either RS485 or Ethernet. The system will automatically correct its gain level in the event of one or more HPA chassis failures.

The sophisticated system monitor and control allows the system to be locally or remotely operated as if it were a "single" chassis amplifier. The system control maintains a hierarchical management that allows the operator to interface to a single chassis of the multi-module array.

Another feature unique to Paradise Datacom's PowerMAX is the introduction of "true rms" output power measurement. Unlike other amplifier systems that utilize diode detection schemes, the PowerMAX reports the true rms output power of the system independent of the number of carriers and modulation schemes.

Proprietary waveguide combining techniques are employed so that maximum power combining efficiency is optimized within the operating frequency band.

#### **System Output Power and Configurations**

Because the system power combining is purely passive and no switching is used, there is never an interruption in RF output power. The PowerMAX system is typically used as a "self-redundant" system. The output power is sized such that the loss of (1) RF module's power will still allow the system to maintain its minimum required output power. This type of system architecture is described as n+1 redundant. The system can be configured with any number of modules but best overall efficiency is obtained with the popular binary combinations of 4, 8, or 16 modules. It is very easy to upgrade the PowerMAX system from 4 modules to 8 or 16 modules in the field. It is not necessary to fully populate the system at the time of initial purchase. This provides the user a path to upgrade output power capability as system requirements grow thus keeping the capital investment minimized. For sizing redundant output power capability use the following guideline to determine the output power of the system with the loss of (1) module.

4 Module System - 3 of 4 Modules Operable = 2.4 dB loss in output power capability 8 Module System - 7 of 8 Modules Operable = 1.2 dB loss in output power capability 16 Module System - 15 of 16 Modules Operable = 0.6 dB loss in output power capability

RF leakage from an adjacent missing RF module is -90 dBc.

PAGE 3 OF 12 205848 REV B ECO 15992



# Modular N+1 Soft-Fail Phase Combined System

#### **SSPA Chassis Population Options**

The PowerMAX system is available in a variety of system output power levels and module configurations. The system is based on Paradise Datacom's 3RU chassis with 100% hot swappable active assemblies. The 3RU chassis can be configured with a wide variety of SSPA frequency bands and power levels. The 3RU chassis can be fitted with the following SSPA modules.

• C Band: 100W, 150W, 200W, 250W, 300W,

400W, 500W and 600W

• X Band: 250W and 500W

Ku Band: 50W, 70W, 100W, 125W, 150W,

200W and 300W

Ka Band: 40W and 80W






PAGE 4 OF 12 205848 REV B ECO 15992



# Modular N+1 Soft-Fail Phase Combined System

### **Hot-Swap Chassis Features**




Removable front panel fan tray



Removable rear panel fan tray



Removable rear panel monitor and control card



SSPA Module Removal via the front panel

PAGE 5 OF 12 205848 REV B ECO 15992



# Modular N+1 Soft-Fail Phase Combined System

System Output & Redundant Power, P<sub>sat</sub>

S	SPA	SPA 4 Module System		8 Module System		16 Module System	
Module		4 of 4 Modules	3 of 4 Modules	8 of 8 Modules	7 of 8 Modules	16 of 16 Modules	15 of 16 Modules
Power		dBm (Watts)	dBm (Watts)	dBm (Watts)	dBm (Watts)	dBm (Watts)	dBm (Watts)
C-BAND	100W 150W 200W 250W 300W 400W 500W	56.0 (400 W) 57.0 (500 W) 59.0 (800 W) 59.7 (930 W) 60.3 (1.10 kW) 61.6 (1.50 kW) 62.6 (1.80 kW) 63.4 (2.20 kW)	53.6 (230 W) 54.6 (290 W) 56.6 (460 W) 57.3 (537 W) 57.9 (620 W) 59.2 (830 W) 60.2 (1.05 kW) 61.0 (1.26 kW)	59.0 (800 W) 60.0 (1.00 kW) 62.0 (1.60 kW) 62.6 (1.80 kW) 63.1 (2.00 kW) 64.4 (2.70 kW) 65.4 (3.50 kW) 66.2 (4.10 kW)	61.8 (1.51 kW)	62.0 (1.60 kW) 63.0 (2.00 kW) 65.0 (3.20 kW) 65.6 (3.60 kW) 66.0 (4.00 kW) 67.2 (5.20 kW) 68.2 (6.60 kW) 69.0 (8.00 kW)	61.4 (1.40 kW) 62.4 (1.74 kW) 64.4 (2.75 kW) 65.0 (3.10 kW) 65.4 (3.50 kW) 66.6 (4.60 kW) 67.6 (5.75 kW) 68.4 (7.00 kW)
X-BAND	250W	59.6 (900 W)	57.2 (525 W)	62.4 (1.70 kW)	61.2 (1.32 kW)	65.2 (3.30 kW)	64.6 (2.90 kW)
	350W	60.5 (1.10 kW)	58.1 (645 W)	63.5 (2.20 kW)	62.3 (1.70 kW)	66.5 (4.47 kW)	65.9 (3.90 kW)
	500W	62.6 (1.80 kW)	60.2 (1.05 kW)	65.5 (3.50 kW)	64.3 (2.70 kW)	68.2 (6.60 kW)	67.6 (5.75 kW)
KU-BAND	50W	52.5 (180 W)	50.1 (102 W)	55.5 (350 W)	54.3 (269 W)	58.5 (708 W)	57.9 (617 W)
	70W	54.0 (250 W)	51.6 (145 W)	57.0 (500 W)	55.8 (380 W)	60.0 (1.00 kW)	59.4 (871 W)
	100W	55.0 (316 W)	52.6 (182 W)	58.0 (630 W)	56.8 (479 W)	61.0 (1.26 kW)	60.4 (1.10 kW)
	125W	56.3 (425 W)	53.9 (245 W)	59.0 (790 W)	57.8 (603 W)	61.7 (1.50 kW)	61.1 (1.30 kW)
	150W	57.2 (525 W)	54.8 (302 W)	60.0 (1.00 kW)	58.8 (759 W)	63.0 (2.00 kW)	62.4 (1.75 kW)
	200W	58.2 (660 W)	55.8 (380 W)	61.0 (1.20 kW)	59.8 (955 W)	64.0 (2.50 kW)	63.4 (2.20 kW)
	300W	60.4 (1.10 kW)	58.0 (630 W)	63.0 (2.00 kW)	61.8 (1.50 kW)	65.8 (3.80 kW)	65.2 (3.30 kW)
KA-BAND	40W	51.2 (130 W)	48.8 (76 W)	54.0 (250 W)	52.8 (190 W)	57.0 (500 W)	56.4 (440 W)
	80W	54.2 (250 W)	51.8 (151 W)	57.0 (500 W)	55.8 (380 W)	60.0 (1.00 kW)	59.4 (870 W)

PAGE 6 OF 12 205848 REV B ECO 15992



# Modular N+1 Soft-Fail Phase Combined System

### **General Electrical Specifications**

PARAMETER	NOTES	LIMITS	UNITS
Gain Gain Flatness Gain Slope Gain Variation vs. Temperature Gain Adjustment	minimum	50-70	dB
	full band	±1.0	dB
	per 40 MHz	±0.3	dB/40 MHz
	0°C to +50°C	±1.0	dB
	0.1 dB resolution	20	dB
Intermodulation Distortion	3dB back off relative to P <sub>1dB</sub>	-25	dBc
AM/PM Conversion	(@ rated P <sub>1dB</sub> )	3.5	°/dB
	(@P <sub>1dB</sub> -3dB)	1.0	°/dB
Spurious	(@ rated P <sub>1dB</sub> )	-70	dBc
Harmonics	(@ rated P <sub>1dB-</sub> 3dB)	-50	dBc
Input/Output VSWR		1.30:1	
Noise Figure	at maximum gain	12	dB
Group Delay	Linear	0.01	ns/MHz
	Parabolic	0.003	ns/MHz <sup>2</sup>
	Ripple	1.0	ns p-p
Noise Output	TX Band	-75	dBW/4 KHz
	RX Band	-100	dBW/4 KHz
Residual AM Noise	0 - 10 KHz	-45	dBc
	10 KHz - 500 KHz	-20 (1.25 + log F)	dBc
	500 KHz - 1 MHz	-80	dBc
Residual Phase Noise	Offset frequency from carrier 10 Hz 100 Hz 1 KHz 10 KHz 100 KHz 1 MHz	-90 -100 -110 -120 -125 -130	dBc/Hz dBc/Hz dBc/Hz dBc/Hz dBc/Hz dBc/Hz

#### **Environmental Specifications**

Operating Temperature	Ambient	0 to +50	°C
Relative Humidity	non-condensing	95	%
Cooling System	Integrated	Forced air	

PAGE 7 OF 12 205848 REV B ECO 15992



### Modular N+1 Soft-Fail Phase Combined System

#### **System Prime Input Power**

Proprietary adaptive bias techniques are utilized to achieve an aggressive balance between RF output power and minimized DC input power. System prime input power is achieved via one or two 3RU power supply chassis, each of which houses three (3) 3000W or 5000W power supply modules. The power is distributed to the SSPA modules via a buss rail assembly.

Each of the power supply modules has its own single phase, 180-264 VAC input. This makes it very convenient to parallel the AC inputs of two modules and connect the array to a three phase AC input source.

#### **Prime Input Power**

SSPA Module Power		4 Chassis S	ystem	8 Chassis S	ystem	16 Chassis S	System
		Required Input Power	# Power Supply Modules	Required Input Power	# Power Supply Modules	Required Input Power	# Power Supply Modules
C-Band	100W	2400 W	[2] 3kW	5000 W	[3] kW	10000 W	[6] kW
	150W	3300 W	[3] 3kW	6500 W	[3] kW	13000 W	[6] kW
	200W	3750 W	[3] 3kW	7500 W	[3] kW	15000 W	[6] kW
	250W	5524 W	[3] 3kW	11050 W	[6] 3kW	22100 W	[12] 3kW
	300W	6200 W	[3] 5kW	12400 W	[6] 3kW	24800 W	[12] 3kW
	400W	11280 W	[6] 3kW	22560 W	[6] 5kW	45120 W	[12] 5kW
	500W	14720 W	[6] 3kW	29400 W	[6] 5kW	58800 W	[12] 5kW
	600W	15200 W	[6] 3kW	30400 W	[6] 5kW	60800 W	[12] 5kW
X-Band	250W	8000 W	[3] 5kW	16000 W	[6] 5kW	32000 W	[12] 5kW
	350W	10000 W	[3] 5kW	20000 W	[6] 5kW	40000 W	[12] 5kW
	500W	15000 W	[6] 3kW	30000 W	[6] 5kW	60000 W	[12] 5kW
Ku-Band	50W	3376 W	[3] 3kW	6752 W	[6] 3kW	13504 W	[12] 3kW
	70W	3840 W	[3] 3kW	7680 W	[6] 3kW	15360 W	[12] 3kW
	100W	5400 W	[3] 3kW	10800 W	[6] 3kW	21600 W	[12] 3kW
	125W	5520 W	[3] 3kW	11040 W	[6] 3kW	22080 W	[12] 3kW
	150W	9025 W	[3] 5kW	18048 W	[6] 5kW	36096 W	[12] 5kW
	200W	9600 W	[3] 5kW	19200 W	[6] 5kW	38400 W	[12] 5kW
	300W	10000 W	[3] 5kW	20000 W	[6] 5kW	40000 W	[12] 5kW
Ka-Band	40W	2800 W	[3] 3kW	5600 W	[3] 3kW	11200 W	[6] 3kW
	80W	5600 W	[3] 3kW	11200 W	[6] 3kW	22400 W	[12] 3kW

The power supply chassis is configured as a n+1 redundant, hot swappable power. In the event of a power supply module failure, the amplifier system will not fail. The failed module can be changed without ever taking the HPA out of service. The microwave amplifier architecture is also designed for maximum soft fail redundancy




PAGE 8 OF 12 205848 REV B ECO 15992



# Modular N+1 Soft-Fail Phase Combined System

### **Waveguide Output Configuration & Primary Power Distribution**



Plug-in Buss Rail

**RF Output** 

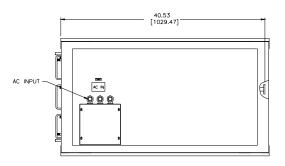
Passive Power Combiners

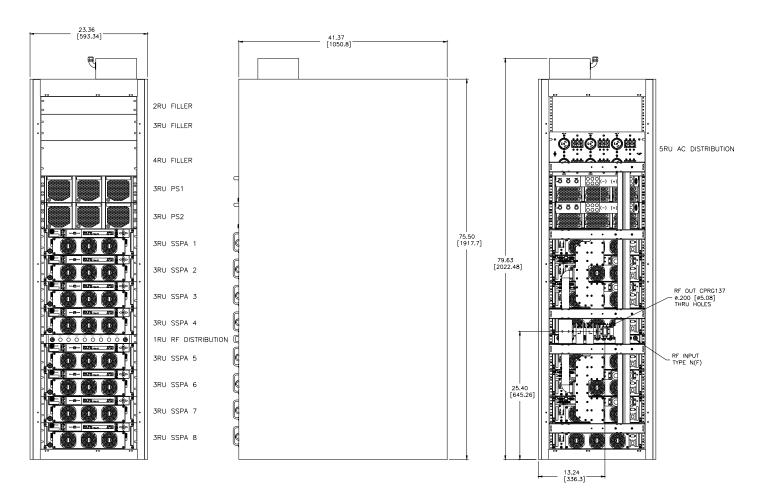
PAGE 9 OF 12 205848 REV B ECO 15992



# Modular N+1 Soft-Fail Phase Combined System

### **System Outline Drawing**





PAGE 10 OF 12 205848 REV B ECO 15992



# Modular N+1 Soft-Fail Phase Combined System

#### **Spare Module/Chassis Part Number Configuration**



Band		
C-Band	Ċ	
X-Band	X-	
Ku-Band	KU	
Ka-Band	KA	

	Module Configuration			
	М	SSPA Module		
C Single SSPA Chassis				

**Frequency Sub Band** 

Chassis Power Level (in Watts)			
Band	Output Power		
О	100, 150, 200 250, 300, 400, 500, 600		
Χ	250, 350, 500		
Ku	050, 070, 100, 125, 150, 200,300		
Ka	040, 080		

1 7			
C-Band			
5.850 - 6.425 GHz	Α		
5.850 - 6.725 GHz	В		
5.750 - 6.670 GHz	С		
6.425 - 6.725 GHz (Palapa)	Е		
6.725 - 7.025 GHz (Insat)	F		
5.750 - 6.475 GHz	G		
X-Band			
7.90 - 8.40 GHz	Α		
7.50 - 8.50 GHz	В		
7.70 - 8.40 GHz	D		
7.75 - 8.50 GHz	Е		
Ku-Band			
14.00 - 14.50 GHz	Α		
13.75 - 14.50 GHz	В		
14.50 - 14.70 GHz	С		
15.10 - 15.40 GHz	D		

Ka-Band

Α

30.00 - 31.00 GHz



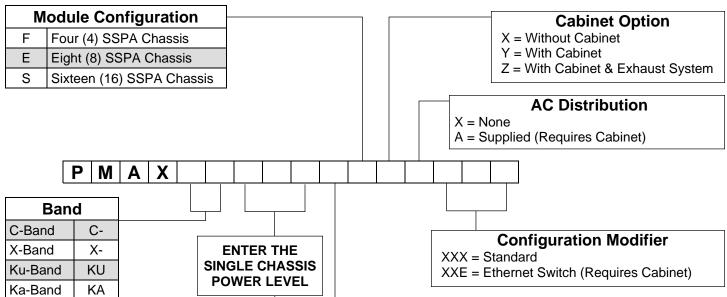
Use this page if ordering a spare SSPA module or single SSPA Chassis for a PowerMAX System.

PAGE 11 OF 12 205848 REV B ECO 15992



## Modular N+1 Soft-Fail Phase Combined System

#### **System Part Number Configuration**



С	Chassis Power Level (in Watts)					
Band	System To	System Total Power (# chassis)				
Danu	(4) - "F"	(8) - "E"	(16) - "S"	Chassis		
С	400 W 500 W 800 W 930 W 1100 W 1500 W 1800 W 2200 W	800 W 1000 W 1600 W 1800 W 2000 W 2700 W 3500 W 4100 W	1600 W 2000 W 3200 W 3600 W 4000 W 5200 W 6600 W 8000 W	100 150 200 250 300 400 500		
Х	900 W 1100 W 1800 W	1700 W 2200 W 3500 W	3300 W 4470 W 6600 W	250 350 500		
Ku	180 W 250 W 316 W 425 W 525 W 660 W 1100 W	350 W 550 W 630 W 790 W 1000 W 1200 W 2000 W	708 W 1000 W 1260 W 1500 W 2000 W 2500 W 3800 W	050 070 100 125 150 200 300		
Ka	130 W 250 W	250 W 500 W	500 W 1000 W	040 080		

Frequency Sub Band			
C-Band			
5.850 - 6.425 GHz	Α		
5.850 - 6.725 GHz	В		
5.750 - 6.670 GHz	С		
6.425 - 6.725 GHz (Palapa)	Е		
6.725 - 7.025 GHz (Insat)	F		
5.750 - 6.475 GHz	G		
X-Band			
7.90 - 8.40 GHz	Α		
7.50 - 8.50 GHz	В		
7.70 - 8.40 GHz	D		
7.75 - 8.50 GHz	Е		
Ku-Band			
14.00 - 14.50 GHz	Α		
13.75 - 14.50 GHz	В		
14.50 - 14.70 GHz	С		
15.10 - 15.40 GHz	D		
Ka-Band			
30.00 - 31.00 GHz	Α		

#### **EXAMPLES:**

250W C-Band PowerMAX Spare SSPA Module: PMAXC-250A**M**XXXXX 250W C-Band PowerMAX Spare Single Chassis: PMAXC-250A**C**XXXXX 250W C-Band PowerMAX System - 8 Chassis, with cabinet: PMAXC-250A**EY**XXXX